# **Simple Sentences**

Simple sentences (subject-verb) require a single horizontal line bisected by a vertical line which separates the subject from the verb. The articles a, an, and the are adjectives and are placed on a diagonal line beneath the noun(s) they modify.

**Examples**: Trees sway.

Trees | sway

### **EXERCISE 1**

In the following sentences, underline the subjects once and the verbs twice. Then diagram the sentences.

- 1. Dogs run.
- 2. Cats climb.
- 3. The fish swim.
- 4. Snakes slide.
- 5. A duck quacks.

The birds can sing.

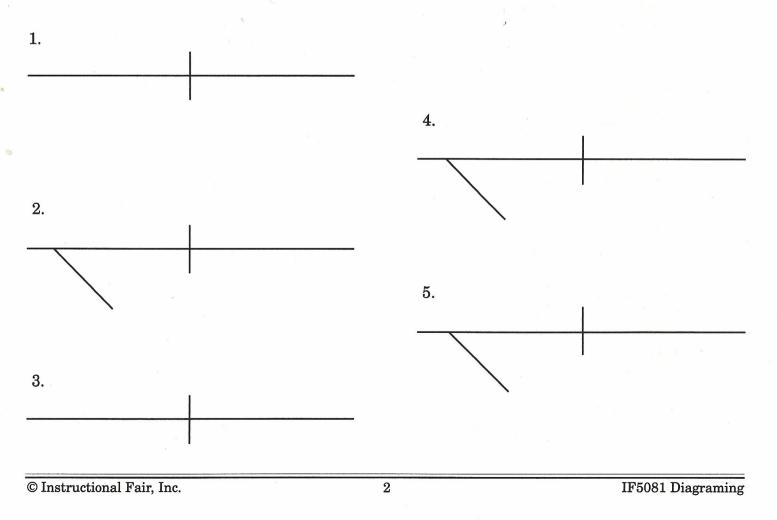
birds

6. The salamanders slither.

- 7. Dinosaurs rumble.
- 8. Badgers burrow.
- 9. The hyena yelps.
- 10. Giraffes can run.

# **EXERCISE 2**

Create sentences to fit these diagrams. Then write each one on the correct diagram.



can sing Nh<sub>o</sub>

Name

#### **EXERCISE 3**

Name

Unscramble the following groups of words to make complete sentences and then diagram.

1. talk politicians

2. advertise companies

3. serve waiters the

4. stinks garbage

5. chill refrigerators

## **EXERCISE 4**

Find the mistakes in the following diagrams. Then, diagram the sentences correctly.

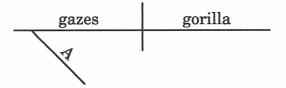
1. Tigers roar.

Tigers roar

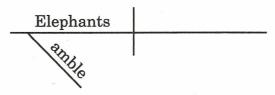
2. Swallows will return.

| Swallows | return will |
|----------|-------------|
|          |             |


3. A gorilla gazes.



4. Elephants amble.



5. The mosquitoes bite.



© Instructional Fair, Inc.

3

IF5081 Diagraming